### SESSION 2

# IDIES IN CARTOONIS

ACTIVITY BOOK



WITH MR. APPEL

CARTOONING FOR BEGINNERS

CARTOONS COPYRIGHT 1992 @ BY PETER MADDOCKS
ISBN 1-85479-161-3
BUY THE FULL BOOK ON AMAZON OR CHAPTERS! IT'S EXCELLENT!!!

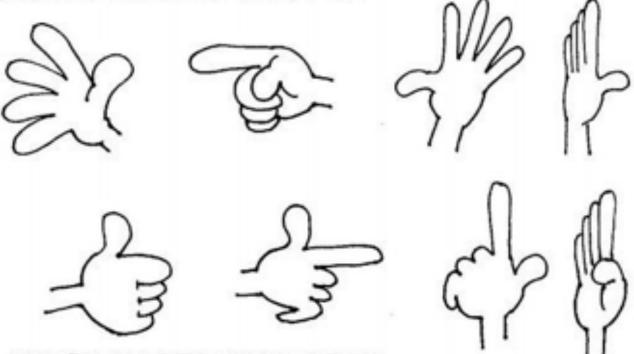
#### EXPRESSIONS ...





LESSON 2: For more, see zapple.ca (Mr. Appel) "School Stuff".

DON'T BOTHER WITH FINGERNAILS AND KNUCKLE CREASES - IT COMPLICATES THE DRAWING OF HANDS...




KEEP THE DRAWING OPEN AND SIMPLE ...




LESSON 2: For more, see zapple.ca (Mr. Appel) "School Stuff".

## USING THE FIGURE '8" TO DRAW SHOES AND MORE!

### SIZES: DRAW AN ADULT 4 HEADS HIGH DRAW A CHILD 3 HEADS HIGH A BABY IS ONLY 2 HEADS HIGH



### DRAWING A BABY ...



AND REMEMBER THAT BABIES PULL A